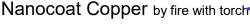
Plasmatic First Aid

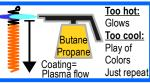
December 2016 | Please, share, print and foil-coat it!



Use GANS of			
GANS	Effect	Metal 1	Metal 2
CO2	Nervous System= Emotions, Balances Neuro System	Zinc	Nanocoated Copper
CuO2	Lymph System= Physicality, disinfection (don't apply too long e.g. as a patch on skin)	Copper	Nanocoated Copper
СНЗ	Blood System = Energy Flow, energizing	Iron	Nanocoated Copper
ZnO	Focus on Emotions (as cause of disease)	Zinc	Nanocoated Zinc
Ca0	Calcium for the bones (use same procedure to produce GANS of other materials like Food-GANS)	e.g. use bone marrow of chicken bone, add caustic + boiled water, wash it, add CO2	
Amino Acid	Connects to your body	Collect on top of container	



- (1) take copper wire/plate, (2) use torch
- (3) heat copper until shines silver/gold (4) move flame slowly (5) let it cool (6) repeat 3 times+



Systems to use GANS-Water: Don't touch GANS, only GANS-water



Cuts, Skin infections Clean the cut or infected skin CO2 + CuO

Use system 1, 2, 6, 7

Broken Bones

Add drops of GANS-water to water CuO CO2 CaO CH3 Amino

Use system 2, 3, 4, 7

Head, Brain Injuries Add drops of GANS-water to water CO2 CaO ZnO Amino (ZnO)

Use system 2, 3, 4, 7



11 CuO/1001 use 50% of top-water If NO GANS available: (1) Get water container, (2) add wood-ashes (3) let settle down, (4) put top water to other container, (5) repeat 3 times

Internal Injuries Add drops of GANS-water to water

CuO CO2 ZnO Amino

All systems possible

Prevention Nuclear Incident

Drink 3x a day a spoon of CO2

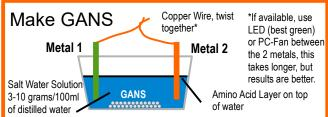
+ Use CO2-Patches on clothes, socks, shoes, spray walls and windows with it

Radioactive Contamination

Make a Bath, 3 times a day, add 3I GANS-Water of CO2

Electromagnetic Pollution shield

Place "Infinity Loop" on devices: Take stranded nanocoated copper wire & form an "eight"



Make GANS-water ~24h later

1.) Collect Amino Acid Layer with Spoon 2.) ~5 times: Remove Salt Water, Add distilled water. 3.) Now you can refill as often you want. For body use only GANS-water.

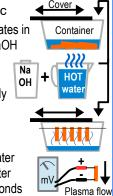
GANS Water **GANS**

Nanocoat Copper by caustic

(1) Caustic Bath (a) place copper wire/plates in container (b) cover bottom slightly with NaOH (c) put cover on container with gap, pour hot water in (d) close gap (e) Wait 0,5h

(2) Caustic Steam (a) cover bottom slightly with NaOH (b) hang copper wire/plate in container (c) put cover on with gap, pour hot water in (d) close gap (e) Wait 48h+

(3) Curing/Drying (3 days+) (a) empty water (b) every ~6h touch wire/plate with Voltmeter (mV) the same on both ends for some seconds



Nanocoat Copper by fire (if caustic/ torch NOT available (1) take copper wire, (2) make fire with wood, (3) place

wire in/near fire (mustn't glow), (4) remove + place 30x If NO copper available: (1) Burn fruits, herbs, etc. Ash=Nano Material, (2) Mix in water, then its energized

Make and Use Patch:

(1) Put Co2 GANS-water in a bottle add a few drops of the CuO GANS-Water (also other GANS-waters possible) (2) Put 10-15 ml of prepared water on house-holdpaper (e.g. with syringe), put it e.g. in ZIP-LOCK . Press off remaining air, close (3) label. Apply on painful location. Better use 2 patches of different ganses or 2 patches at one + 1 at other side Open Wounds/Burns Treatment: Use 3

patches (CO2/CuO2/CO2) after bandage.

CO2 + drops CuO CO₂ CO2 CO2

~15 ml

Direct Food: Use 3 patches on stomach (CO2/CH3/CO2) or Food-GANS (GANS from fruits, vegetables, etc., produced like CaO, instead of bone marrow, smash food) at the back of body and CO2 GANS-patch over stomach to create flow.

Make and Use Pain Pen:

(1) Take a straight copper wire, bend one end (2) Take another piece, make a coil with at least 18 windings, counter-clockwise (e.g. take screwdriver, lay wire on it, turn left), bend one end (3) Make a second coil like first but with larger diameter (4) Put all 3 inside each other and coat with torch or caustic (5) Wrap adhesive tape or put in plastic/glass tube. Apply on affected areas for 30-40 seconds daily, up to 5x. Nanocoated single coil or straight wire with bended ends also work! Increase windings by step of 9 (27, 36, ..)